# Using Gamified Tumor Boards to accelerate Cancer Research

# RareKidneyCancer.org

W.G. Paseman

bill@RareKidneyCancer.org

20240416

# Agenda

- \*Who am I? EHR
- Ad hoc tumor boards aided me in my Medical Decisions
  - Evaluating an adjuvant clinical trial: Participate or not?
  - Evaluating radiation therapy: Proton or Photon?
- Hackathons formalize and scale the tumor board process
  - Focusing 17 Gamified Tumor Boards on one rare disease patient advanced Research
- Hackathons can be fully automated
  - Replacing Patients and Tumor Board members with LLMs (Large Language Models).

### Who am I? - EHR

- 201311 Diagnosed DVT Put on Warfarin
- 201402 Diagnosed second DVT (while on Warfarin)
  - JHH Diagnosed with Kidney Cancer and Brain Tumor (1x1.2x0.8 cm)
- 201403 Total left Nephrectomy

# Agenda

- Who am I? EHR
- \*Ad hoc tumor boards aided me in my Medical Decisions
  - Evaluating an adjuvant clinical trial: Participate or not?
  - Evaluating radiation therapy: Proton or Photon?
- Hackathons formalize and scale the tumor board process
  - Focusing 17 Gamified Tumor Boards on one rare disease patient advanced Research
- Hackathons can be fully automated
  - Replacing Patients and Tumor Board members with LLMs (Large Language Models).

## Decision 0: Surgeon & Procedure

- My brother in law is a Gastroenterologist.
  - If I died on the table, I figured he'd have to deal with his sister for the rest of her life, so I trusted him.
  - He recommended Max Meng. I'm still NED.
- I opted for a full left Nephrectomy.
  - "Cut it all out".
- "80% chance it is clear cell RCC."
  - Pathology indicated papillary Renal Cell Carcinoma
    - (Rare Disease => No Standard of Care)
- 201602 NIH Pathology indicates p1RCC
  - indolent So I have time

# Decision 1: Adjuvant Trial

- EVEREST (adjuvant) Clinical Trial using Everolimus
  - "Everolimus versus sunitinib for patients with metastatic non-clear cell renal cell carcinoma (ASPEN): a multicentre, open-label, randomised phase 2 trial"\*\*
  - I asked 13 physicians if I ought participate
    - Yes: 3
    - No: 5
    - Patient must decide: 5
  - Key Opinion: "I do not recommend any adjuvant trial w/ mTOR inhibitors or VEGF targeted agents for papillary RCC. There will be trials with immune checkpoint agents in the near future, but not soon enough to enroll on."
    - i.e. "We tried this out as a first line therapy, and it didn't even slow it down.
- 201406 I declined
- Process
  - not "consensus"
  - Looked until someone explained it in a way I found helpful.

### Decision 2: Proton vs Photon

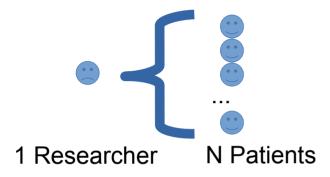
- 202303 Meningioma hits limits (1.8 x 1.6 x 1.5 cm 2.51 cc) for Radiation
  - Photon (e.g. Gamma knife) 100's of beams completely traverse Brain
  - Proton Stops Dead in Tumor BUT one study shows more damage?
    - "Radiation-induced brain injury in patients with meningioma treated with proton or photon therapy" - https://doi.org/10.1007/s11060-021-03758-y
- I asked 14 physicians which procedure I ought use
  - Guys with photon machines said use photon
  - Guys with proton machines said use proton
  - One with both said use photon
  - One said "Ask about the mechanic, not the tools"
- 202303 I did Photon (Gamma Knife) at UCSF
- 202309 1.8 x 1.5 x 1.6 cm 2.43 cc
  - No growth (but thyroid is growing)
- Process
  - not "consensus"
  - Looked until someone explained it in a way I found helpful.

# Agenda

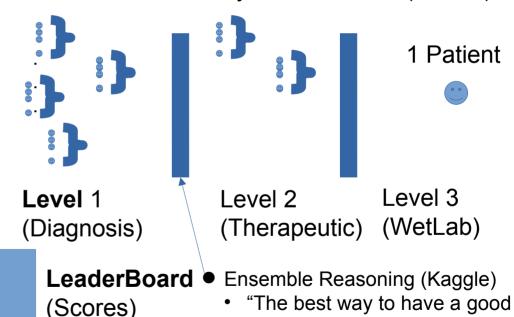
- Who am I? EHR
- Ad hoc tumor boards aided me in my Medical Decisions
  - Evaluating an adjuvant clinical trial: Participate or not?
  - Evaluating radiation therapy: Proton or Photon?
- \*Hackathons formalize and scale the tumor board process
  - Focusing 17 Gamified Tumor Boards on one rare disease patient advanced Research.
- Hackathons can be fully automated
  - Replacing Patients and Tumor Board members with LLMs (Large Language Models).

### Clinical Trials, Tumor Boards and Hackathons

Clinical Trial: one Researcher many Patients



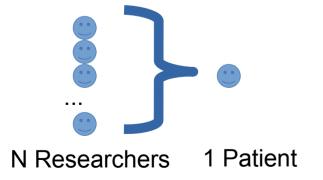
**Hackathon**: one Patient many TumorBoards (Teams)



idea is to have lots of ideas." -

Linus Pauling 9

**Tumor Board**: one Patient many Researchers

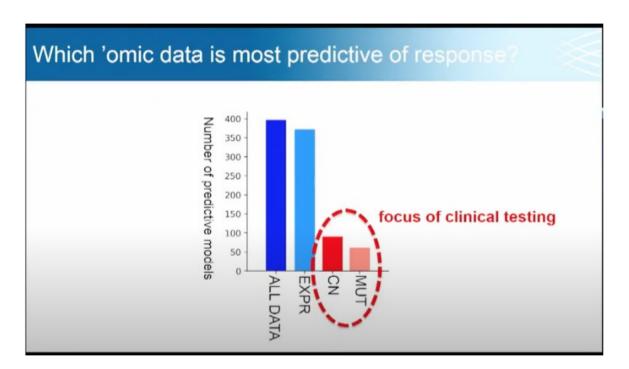


# 2018 p1RCC Hackathon Teams



80 People (some Remote) formed 17 Teams (50 picture t)

### Clinical vs. Research Data



James Watson: targeting metabolism is a more promising avenue in current cancer research than gene-centered approaches. 20160515 NYT

- Genetics- brother has thyroid cancer
- Genomics TCGA Thyroid cancer clusters close to p1RCC
- Metabolomics High Uric Acid "Thyroid hormones influence kidney
   function and thereby might alter
   serum urate levels, a major risk
   factor for gouty arthritis."
- Co-morbidities Bradycardia (Slow Heart Rate): "hypothyroidism results in an insufficient amount of thyroid hormone which leads to a slower heart rate
- Dental Records

11

# 2018 p1RCC <u>DNA</u> Hackathon Process

TCGA Data

Bill Data (DNA)

#### 119 Recommended Genes cancer-genome-workbench causalnucleotidenetwork RecausalNucleotideNetworks Aizheng CLEC2B CYP4F11 LINC00621 PLEKHO1 PLEKHO2 ... AKR1B10 BASP1P1 BioMarkers.ai PTGER3 DMRT2 FHL1 KNG1 UMOD DamTheRiver AC139425.3 ACSM2A ANO9 AQP12B **GRIN3B HEXB** HIVEP3 **GEViz** NRF2-ARE HelloKidney **ITGAM** TNFSF4 KidneyBean TUBB8 studentec AMPD2 DPP6 FLG<sub>2</sub> FTMT ST6GALNAC5 CUL-2 HPSE2 LAMC-1 TRABD2B trimericOGs AGBL4 ARIDA1 SK3 DeeperDrugs **APOB** CDK9 TTRAP BARD1 GNOME PABPC1 BARD1 PDE4DIP AHNAK ANAPC1 BCLAF1 DNAJ27 HelloKidnev2 PDE4DIP **MTHFR** PFKP **PSMA** FOLH1 **GDNF** PIK3CA codeomics MTOR HSIEH MTOR PIK3CA SETD2 NF2 BAP1 KDM6A PBRM1 ExpressForce NF2 BAP1 FGFR1 ARID1A SETD2 KDM6A PBRM1 ◆ HIF1AlsNotAnOncogene FGFR1 CDK4

# 10 Up Weighted Classifications ( Genes)

- BARD1
- PDE4DP
- SETD2
- NF2
- BAP1
- KDM6A
- PBRM1
- MTOR
- PIK3CA
- FGFR1

ü



Received: 25 October 2018 Accepted: 28 January 2019

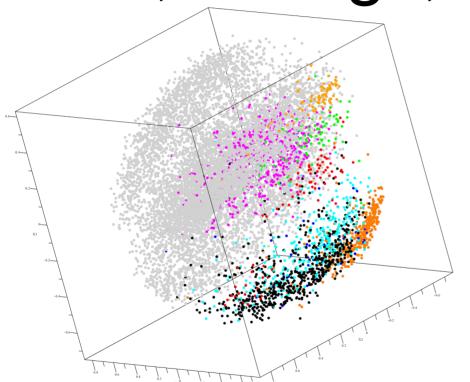
Published online: 27 February 2019

### **OPEN** Linking Binary Gene Relationships to Drivers of Renal Cell Carcinoma **Reveals Convergent Function in Alternate Tumor Progression Paths**

William L. Poehlman<sup>1</sup>, James J. Hsieh 102 & F. Alex Feltus<sup>1</sup>

Renal cell carcinoma (RCC) subtypes are characterized by distinct molecular profiles. Using RNA expression profiles from 1,009 RCC samples, we constructed a condition-annotated gene coexpression network (GCN). The RCC GCN contains binary gene coexpression relationships (edges) specific to conditions including RCC subtype and tumor stage. As an application of this resource, we discovered RCC GCN edges and modules that were associated with genetic lesions in known RCC driver genes, including VHL, a common initiating clear cell RCC (ccRCC) genetic lesion, and PBRM1 and BAP1 which are early genetic lesions in the Braided Cancer River Model (BCRM). Since ccRCC tumors with PBRM1 mutations respond to targeted therapy differently than tumors with BAP1 mutations, we focused on ccRCC-specific edges associated with tumors that exhibit alternate mutation profiles: VHL-PBRM1 or VHL-BAP1. We found specific blends molecular functions associated with these two mutation paths. Despite these mutation-associated edges having unique genes, they were enriched for the same immunological functions suggesting a convergent functional role for alternate gene sets consistent with the BCRM. The condition annotated RCC GCN described herein is a novel data mining resource for the assignment of polygenic biomarkers and their relationships to RCC tumors with specific molecular and mutational profiles.

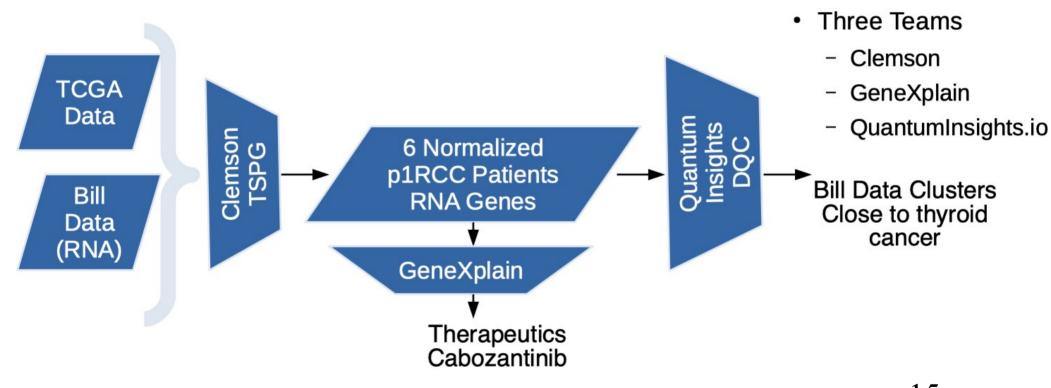
Parents, Siblings, Cohort Genetics



KIRP Cyan
KIRC Black
KICH Red
LIHC Coral
THCA Magenta
CHOL Blue
UVM Orange
ACC Lime
Others Light Gray

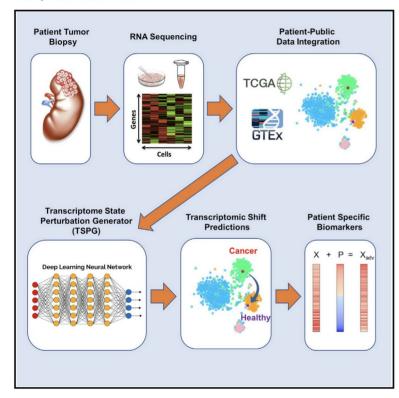
2018 QuantumInsights.io DQC

# 2020 p1RCC <u>RNA</u> Hackathon Process



### **Cellular State Transformations Using Deep Learning for Precision Medicine Applications**

#### **Graphical Abstract**



#### **Highlights**

#### **Authors**

Colin Targonski, M. Reed Bender, Benjamin T. Shealy, Benafsh Husain, Bill Paseman, Melissa C. Smith, F. Alex Feltus

#### Correspondence

ffeltus@clemson.edu

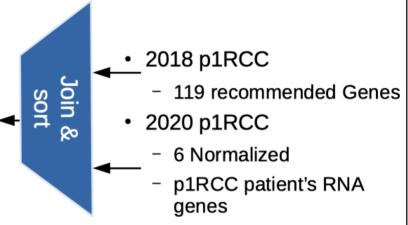
#### In Brief

Cells express genes in unique combinations that enable distinct functions. Using machine learning, we present an algorithm that takes a source gene expression snapshot and learns how to change it to mimic a target snapshot. We applied the Transcriptome State Perturbation Generator algorithm to learn which genes have changed in a single patient's tumor relative to a normal tissue sample. By knowing which gene expression changes are required to leave a normal state in a single person, it is possible to design therapeutic strategies tailored for that patient.

GAN Generation

### Merging 2018 and 2020 Results

Team - 2018	Gene	BP-Tumor -2020
studentec	FLG2	-0.569807
BioMarkers.ai	FHL1	-0.370446
HelloKidney2	TAS2R19	-0.363179
ExpressForce	TERT	-0.358329
HelloKidney2	TYMS	-0.287382
trimericOGs	HPSE2	0.567236
BioMarkers.ai	PTGER3	0.59603
BioMarkers.ai	DMRT2	0.621588
BioMarkers.ai	UMOD	0.657959
BioMarkers.ai	KNG1	0.668831

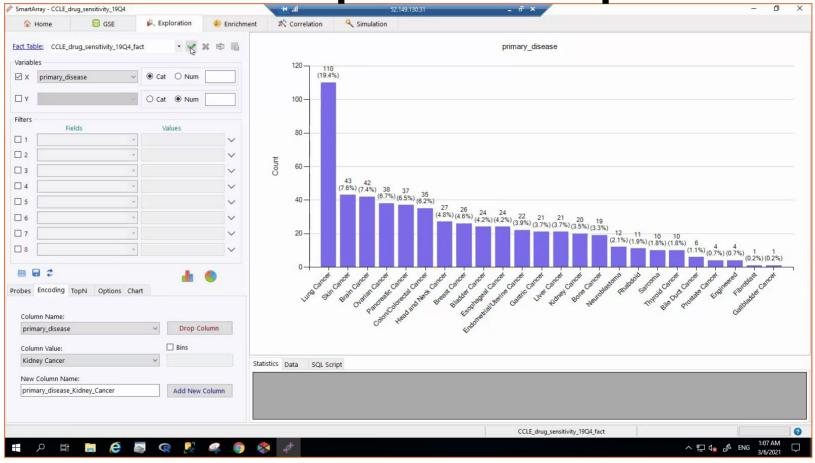


- BioMarkers.ai sorted to either end of the chart.
  - Perhaps diagnostic
  - Likely not therapeutic

# Leaderboard (Open)

Team - 2018	Gene	BP-Tumor -2020	Approach	
studentec	FLG2	-0.569	9807 <u>https://github.co</u>	om/SVAI/studentec
BioMarkers.ai	FHL1	-0.370	0446 <u>https://github.co</u>	om/SVAI/Biomarkers.AI
HelloKidney2	TAS2R19	-0.363	3179 <u>https://github.co</u>	om/SVAI/HelloKidney2
ExpressForce	TERT	-0.358	8329 <u>https://github.co</u>	om/SVAI/ExpressForce
HelloKidney2	TYMS	-0.28	7382 <u>https://github.co</u>	om/SVAI/HelloKidney2
trimericOGs	HPSE2	0.56	7236 https://github.co	om/SVAI/trimericOGs
BioMarkers.ai	PTGER3	0.59	9603 https://github.co	om/SVAI/Biomarkers.AI
BioMarkers.ai	DMRT2	0.62	1588 <u>https://github.co</u>	om/SVAI/Biomarkers.AI
BioMarkers.ai	UMOD	0.65	7959 <u>https://github.co</u>	om/SVAI/Biomarkers.AI
BioMarkers.ai	KNG1	0.668	8831 https://github.co	om/SVAI/Biomarkers.AI

Level 2: Therapeutic Options



# Level 3: Wetlab (TBD)

- Travera
  - 20 wells on a tray
  - Each with fresh tumor
  - And a different Treatment in each well
- Rare Cancer Research Foundation
- https://www.arctoris.com/
  - Cell Line Labs

### Biomarkers.ai - 2018

- KNG1 uses alternative splicing to generate two different proteins: High MWt kininogen (HMWK) and MWt kininogen (LMWK). HMWK is essential for blood coagulation and assembly of the kallikrein-kinin system. This might explain my medical history.
  - Got warfarin/coumadin for diagnosis of deep vein thrombosis
  - DVT Symptoms returned. Went back and found: 7 cm mass left kidney, cerebral meningioma and spots in lung.
- Uromodulin (encoded by UMOD; also known as Tamm-Horsfall protein) is the most abundant protein in mammalian urine under normal physiological conditions.
  - UMOD can distinguish Normal Tissue from p1RCC with 100% accuracy.
  - Is UMOD also a good urine-based biomarker for p1RCC?
- FHL1 was an indicator for petrochemical exposure. For a time I worked in chemical refineries and on oil
  rigs. This might be the source of my somatic mutation.
  - Exposure to benzopyrene and several other agents enhances FHL1 expression

# Why did BIOada.com do better?

- Saed Sayad came to the hackathon with a set of favorite tools already in place (BlOada.com) which saved analysis time.
- He created a normalized cohort by looking up RNA data on NCBI GEO (Gene Expression)
  data) using my DNA data as a key. RNA provided a stronger signal than my DNA data,
  and ultimately matched my RNA-seq data when it became available.
- This stronger signal allowed him to use a simpler data analysis technique (LDA- Linear Discriminant analysis) to get clean data separation and so make better predictions.
- His team was small and focused. Note that a 2019 article entitled "
   <u>Can Big Science Be Too Big?</u>" posited that papers with few authors tended to report more breakthrough research and papers with many authors tended to confirm existing findings.
- His outsized results are supported by portfolio theory. Dr. Sayad took on a lot of risk (Using one tool, BlOada.com. Abandoning DNA data, using GEO instead. Using one method, LDA. Using a small team, generating fewer new ideas) and so was likely to either get a big win, or go bust.
- In that sense, a hackathon can be viewed as a portfolio of <u>real options</u>, and a hackathon "portfolio" has similar risk/return math to that used in financial portfolio construction?

### Patient Centered Game Elements Ensemble Learning

#### "Patient Centered"

- Patients view themselves as having a "rare disease" that is not served well by cohort analysis. We hope to use sibling and parent genetic data as a "control" in future events.
- Patients themselves host and maintain control of the event and are responsible for providing their own data.
- Data Control allows patients to create a current, longitudinal record over time for each subsequent hackathon as their disease develops.

#### "Game Elements"

- Hackathon participants are divided up into teams.
- The Game has "levels" which include diagnosis and therapeutic recommendations.
- Team's results are "scored" which helps the Patient prioritize future research approaches.
- Scores can be posted on a LeaderBoard, which allows sharing of Research Approaches.

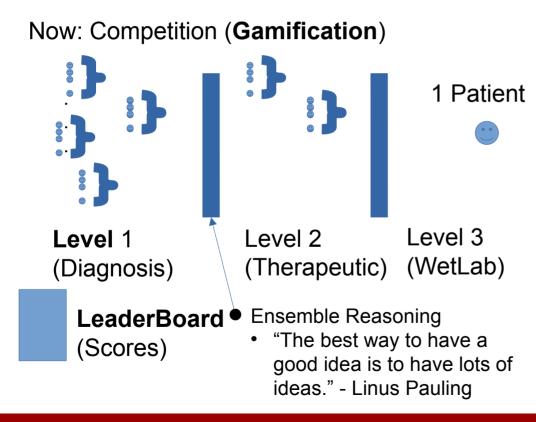
#### "Treat Research Teams as formal computational objects"

- Apply an "Ensemble Learning" technique called "bucket of models".
- For each model m in the bucket:
- Do c times: (where 'c' is some constant)
- Randomly divide the training dataset into two datasets: A, and B.
- Train m with A; Test m with B
- Select the model that obtains the highest average score

# Agenda

- Who am I? EHR
- Ad hoc tumor boards aided me in my Medical Decisions
  - Evaluating an adjuvant clinical trial: Participate or not?
  - Evaluating radiation therapy: Proton or Photon?
- Hackathons formalize and scale the tumor board process
  - Focusing 17 Gamified Tumor Boards on one rare disease patient advanced Research
- \*Hackathons can be fully automated
  - Replacing Patients and Tumor Board members with LLMs (Large Language Models).

## Next Gen approaches to automate data sharing and research



#### **Next: Automation**

- Process Basically, Hackathons are multiarmed clinical trials for research processes.
  - Scale Hackathons up and make them faster.
  - Automate creation of Hackathon variants.
- Researcher(s) → LLM Agent team members
  - Chatbot → ResearchBot
- Patient(s) → LLM Agent Digital Twins
  - HIPAA Not an issue for me
    - Need to do better later
  - EHR → DigitalTwin
    - Need to Represent Time Well
    - Integrate Genomics/Radiology later
    - Diagnosis vs hallucinations
- Data → Genomic GANS for rare diseases

# Summary

- I am not interested in cancer researchers' tools.
  - They can use their tools better than I.
- I am not interested developing new tools for cancer researchers.
  - There are better tool developers than I.
- I am interested in "Improving how Cancer Research Improves"
- I believe that Innovative use of Tumor Boards is one way to get faster improvement.
- Contact me if you're interested in participating in future hackathons, or if you want to get involved in improving the hackathon process (LLMs are the current focus)
  - bill@rarekidneycancer.org

### **Final Word**

An obvious point needs to be made explicitly here. Though I contributed data on the front end of the process and did a few SQL table joins and sorts on the back end of the process, NONE of the biology is my work. It is the work of the many volunteer researchers who spent many hours exploring my data on my behalf. Thank You.

"If you work on frequent cancers, do randomized trials! If you work on rare cancers—find friends!" Olson, TA, Schneider, DT, Brecht, IB, et al. Rare tumors: a different perspective on oncology. In: Schneider, DT, Brecht, IB, Olson, TA, Ferrari, A, eds. Rare Tumors in Children and Adolescents. Berlin: Springer; 2012: 3–15.

# Acknowledgements

- Tissue: UCSF's Dr. Max Meng and Tasha Lea
- Sequencing: Yale's Dr. Kaya Bilguvar and Christopher Castaldi and UCLA's Dr. Brian Shuch
- Sequencing Experiment Specification and Validation: Mike D'Amour for specifying the sequencing experiment parameters and fastq Validation Process
- 2018 Venue Donation: Salesforce's Steve Tamm and Lisa Ferrier
- 2018 Hackathon Teams
- 2018 Biomarker.ai Lead: Dr. Saed Sayad
- 2018 and 2020 Hackathon Master of Ceremonies: Ben Busby
- 2020 Hackathon: The TRI-con organizer: Kaitlyn Barago of healthtech
- 2020 Hackathon: Research to the People Organizer: Pete Kane
- 2020 Hackathon: "Clemson's 2020 normalized cohort" creators: Reed Bender, Ben Shealy and Benafsh Hussain from Dr. Alex Feltus' group
- 2020 Hackathon: Therapeutic Recommendations: GeneXplain's Dr. Jeannette Koschmann
- 2018 and 2020 Target Identification: QuantumInsights.io's Bernard Chen and Marvin Weinstein
- 2018 Hackathon: sv.ai volunteers: Ryan Leung, Clayton Melina, Lily Vittayarukskul, Hunter Dunbar, Pete Kane, Bill, Dom Jones, Marguerite, David Schachter, Anabelle Tang. Nina Sardesh, Sean Davis

# 2018 p1RCC HackathonTeams

Team	Members	Summary
Alzheng	Alex Feltus, Ben Shealy, Colin Targonski, Courtney Shearer, Eddie Weill, Ken Matusow, Sufeng Niu, William Poehlman	Model TCGA-RCC tumors as a "time series" across stage
BioMarkers.ai	Peyman Mirtaheri, Saed Sayad, Usman Qazi	Candidate p1RCC Biomarkers and environmental factors influencing expression
cancer-genome-workbench	Betty, rene lopez, Rui, Sarah	Predict/classify a sample cancer type using genetic data with: Unsupervised clustering, Dimensionality reduction, Somatic SNPs, Data exploration
causalnucleotidenetwork	Arkarachai Fungtammasan, Naina Thangaraj, Ola Zalcman, Steve Osazuwa	Variational Autoencoder and tSNE clustering
codeOmics	Daniel Hornburg, Milena Duerrbaum	Biomarkers to precision drugs
<u>DamTheRiver</u>	Andrew Wallace, Christian Clough, Felix Frayman, Matt Callahan, Nandita Damaraju, Pak Yu, Sebastian Nguyen, William Wright	Identification of neo-antigens present within patient P1RCC sequence data

# 2018 p1RCC HackathonTeams

<u>DeeperDrugs</u>	Andrew Mills, Biter Bilen, Jeff Lam, Lei Tian, Michael D'Amour, Monika Maleszewska, Prasun Mishra, Tahera Zabuawala, XIAOWEI ZHU	Rigorous variant filtering and target pruning
<u>ExpressForce</u>	Amrit Virdee, Maricris Macabeo, Nikhil Balaji, Sofia Medina Ruiz, Yuri Bendana	Netflix for Genes
g <u>eviz</u>	Maytas Monsereenusorn, Natnicha Vanitchanant, Navi Tansaraviput, Thanapat Worasaran	Gene Expression Visualization
GNOME	In-Hee Lee, Sek Won Kong	Prioritizing germline and somatic variants potentially associated with p1RCC
<u>HelloKidney</u>	Terje Norderhaug	Autoimmune Clues to Kidney Cancer
HelloKidney2	Clinton Mielke, Robert Van Spyk	Genetic Markers
HIF1AlsNotAnOncogene	Eric Danziger, Joshua Bloomstein, Stephanie Kinnunen, Wanlin Zheng	A preliminary case study in EGFR

# 2018 p1RCC HackathonTeams

KidneyBean	Bea Nguy, Eric Kalosa-Kenyon, James (3), Jay (3), Kallen Schwark, Kandy Nachimuthu, Mabel Furutsuki, Maninder Singh, Marcus Strauss, Rahim Hashim, Sam Rapp, Wessam Sonbol	Drug candidates towards personal medicine
RecausalNucleotideNetworks	Andrew Carroll, Jason Chin, Pi-Chuan Chang, Samantha Zarate	How Effective Are Illumina Methods for BGI-SEQ? 20180531 BLOG POST
studentec	Brian Hanley, Rush Tehrani	USING BIGQUERY FOR GENOMIC DATA ANALYSIS
trimericOGs	Christine Kim, Lily Vittayarukskul, Phoebe So, Rohith Krishna, Samson Mataraso, senay yakut	Classifying Tumor Stages based on Structural Variants in Patient Data

### **Final Final Word**

- Pete Kane of sv.ai (now researchtothepeople.org) was in charge of hackathon attendance. He built up a significant list of engineers, biologists, researchers etc by hosting monthly lectures.
- Part of the motivation for the hackathons came from the community wanting to engage sv.ai's open and collaborative data science projects.
- Bioinformaticians!!!!
- Contact Pete to help with current cases!
- or Bill you want to get involved in improving the hackathon process (LLMs are the current focus)
  - bill@rarekidneycancer.org
  - pete@researchtothepeople.org